# ACTNC////

Workshop on expanding our capacity: Connecting to after-school and community organizations

## Welcome!



## Agenda

- 1. Background on the Map
- 2. Why We Created the Map
- 3. How We Use the Map
- 4. The Statewide Context for Afterschool
- 5. Exploring Afterschool
- 6. The Unmet Need for Afterschool
- 7. Future Uses for the Map
- 8. What Stakeholders Can Do
- 9. Breakout Activity



## What is ACT Now?

- A statewide coalition that advocates for quality and affordable afterschool programs for Illinois' youth
- Our partners are:
  - Providers
  - Educators
  - State agency members
  - Community advocates
  - Youth organizations
  - Policymakers



#### Our Work

#### Professional Development

#### Community Schools

Policy

#### Afterschool Advocates

Quality



## Why Do We Need a Map/Benefits to Providers

- Fragmented field
- Network with other programs/pool resources
- Advertise to community members' and parents
- Educate policymakers and the public



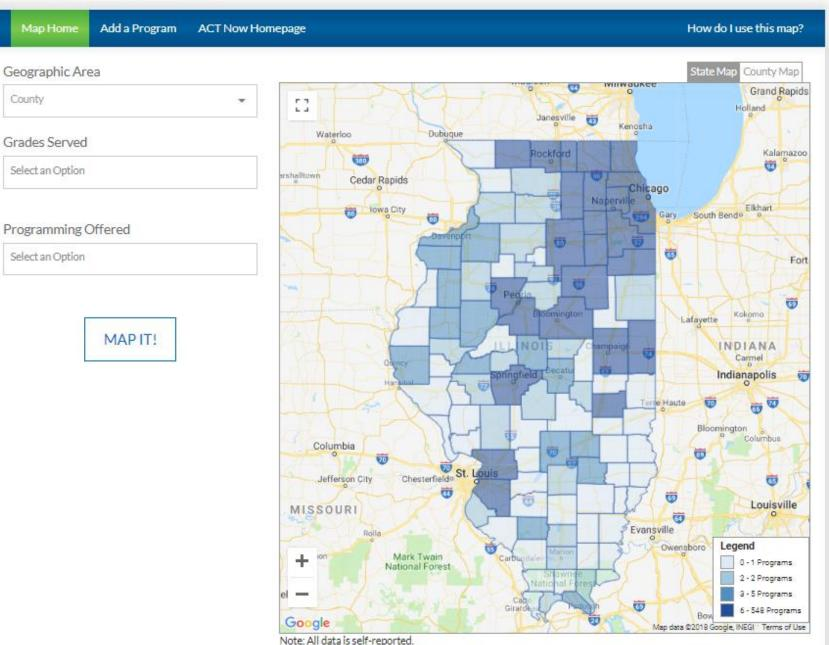
## How We Use the Map

map.actnowillinois.org

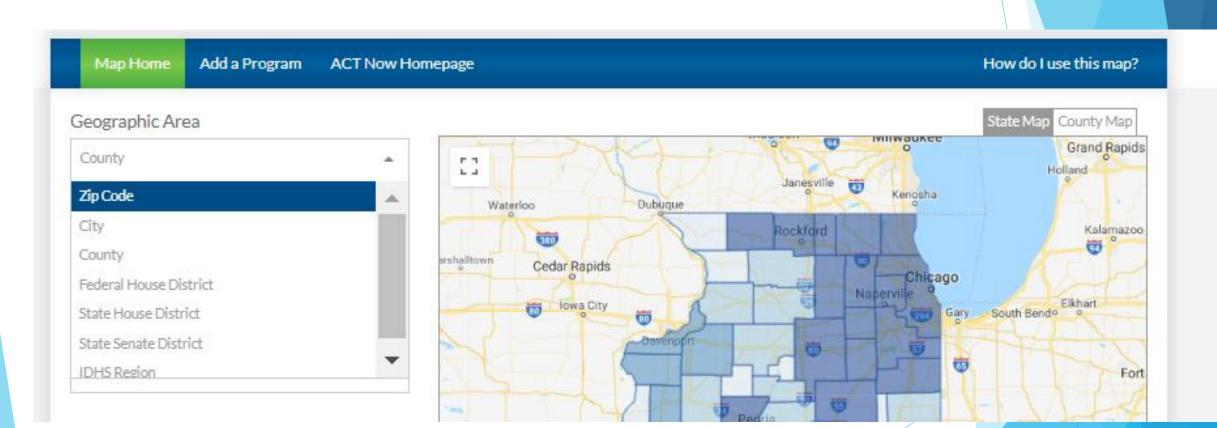


County

Search for a program or geographic area

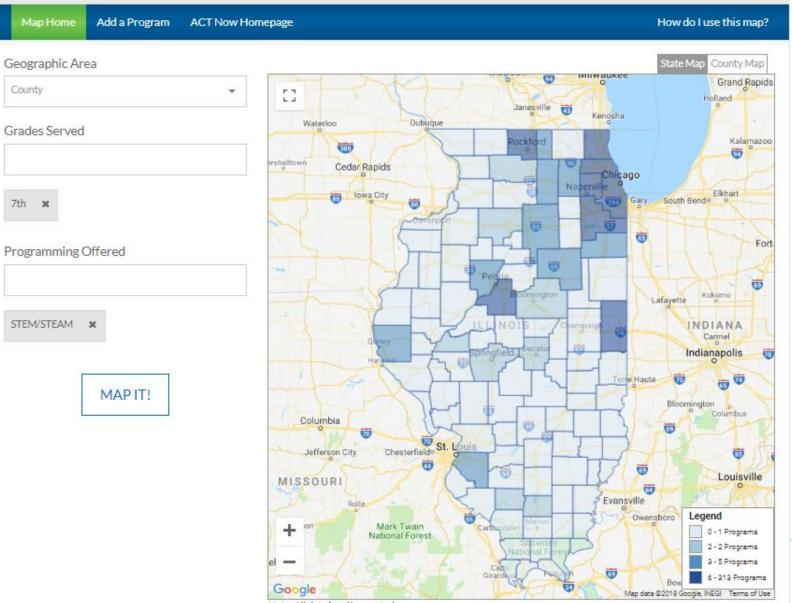


#### How We Use the Map: Geographic Filter





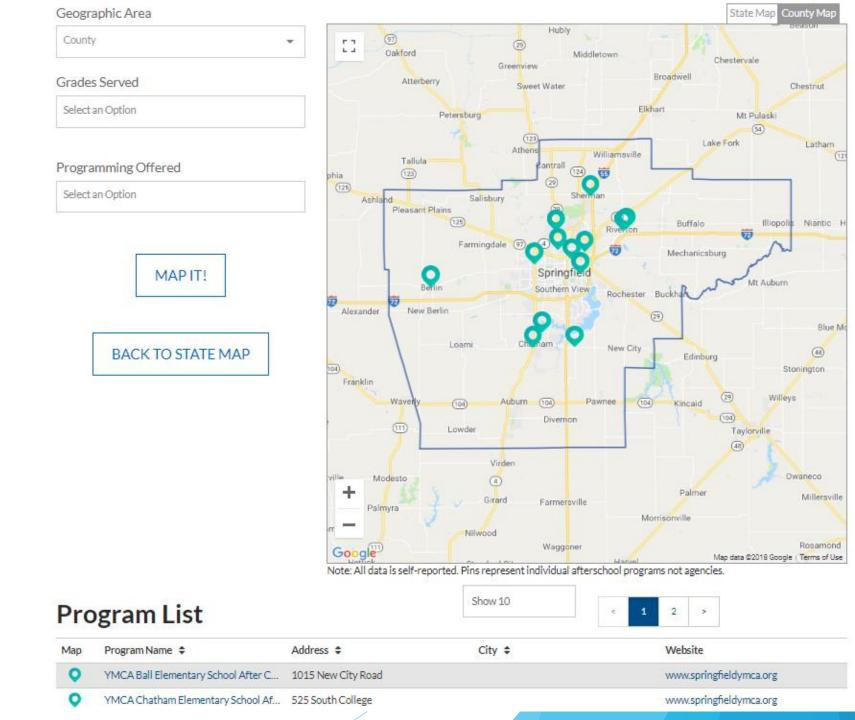
#### How We Use the Map: Content Filters



Note: All data is self-reported.



#### How We Use the Map: County View

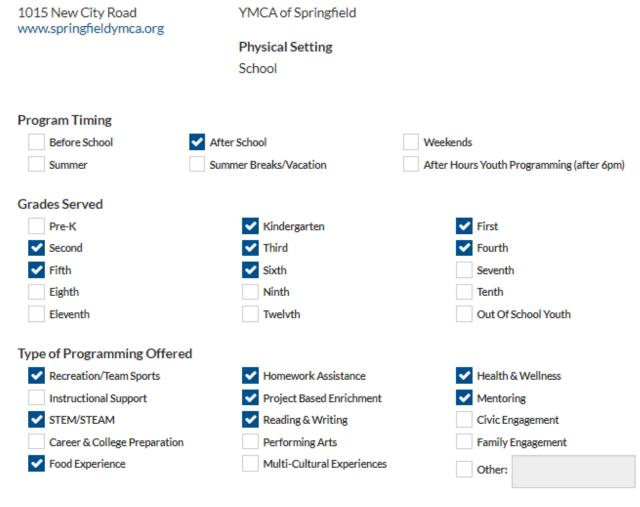


#### YMCA Ball Elementary School After Care Program

After school care for youth including recreational sports, STEM, arts and homework help daily.

Program Agency

#### How We Use the Map: Program Profile



#### Meals Served

Address

PAID

# of School-Age Youth

#### The State Context For Afterschool

- > 2,141 programs are in the map
- Over 400,000 youth, or 18% of youth participate in afterschool
- Programs on average had 6 staff people
- The following is the breakdown of program timing:





#### The State Context For Afterschool: Grades



\* Youth who have aged out of school, graduated high school or no longer attend a traditional high school setting

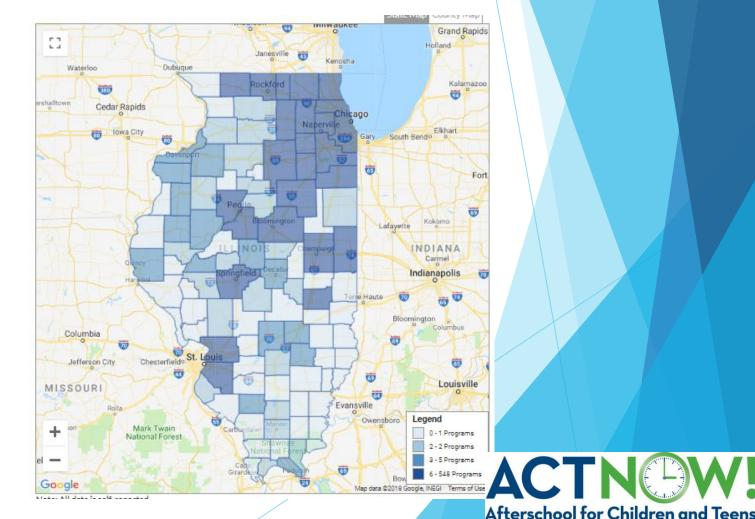


#### The State Context For Afterschool

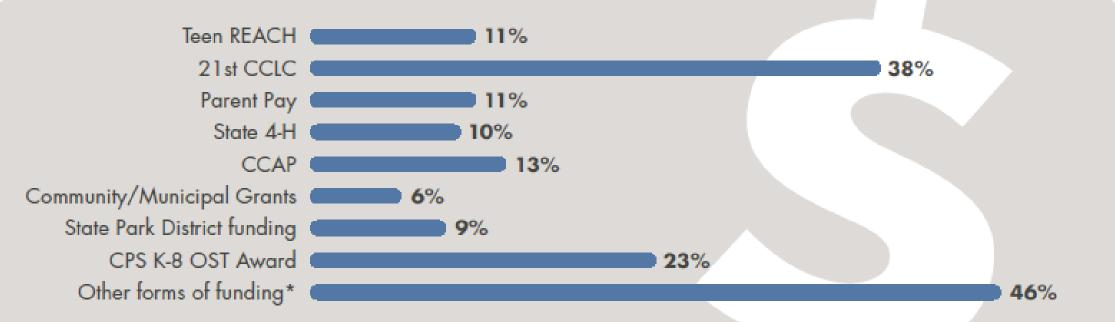
#### Settings

SCHOOL	<b>70.94</b> %
COMMUNITY-BASED	<b>14.21</b> %
OTHER	<b>7.15</b> %
COMMERCIAL	3.12%
PARKS & RECREATION	1.83%
UNIVERSITY	1.56%
CHURCH	0.82%
RESIDENTIAL	0.30%
MILITARY BASE	0.10%

#### **Geographic Location**



#### **Exploring Afterschool: Funding**




\*Americorps, church funding, individual donations, foundations, higher education funding, DCFS, local sources, business sponsorships, and YMCA scholarship/assistance. NOTE: Many programs might receive multiple forms of funding.



#### Exploring Afterschool: Quality Matters

- 468 programs report using the quality standards
- 260 report having qualified staff





#### **Exploring Afterschool: Healthy Lives** One in six children in Illinois struggles with hunger 19.3% of youth ages 10 to 17 are 48% OF 50% OF PROGRAMS PROGRAMS obese PROVIDE PROVIDE RECREATIONAL HEALTH AND 44% of programs offer some sort of WELLNESS. ACTIVITIES food Offer snack 92% for free 96% 25% Offer breakfast 86% for free Offer lunch 99% for free 20% Offer dinner 100% for free 4%



#### Exploring Afterschool: Mentoring

Mentored students better attitudes toward school and better attendance

PERCENT

PROGRAMS

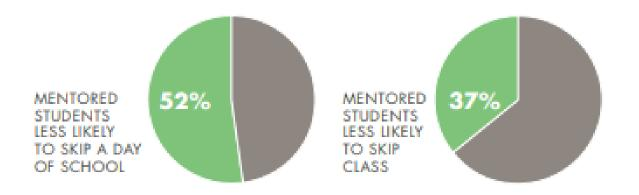
MENTORING

OFFERING

OF

44%

Mentoring can also support staff capacity



#### Exploring Afterschool: Academic Support





- Afterschool programs help youth behave in class, improve their grades, and complete their homework assignments
  - The Afterschool Map and Database shows that afterschool programs are making a substantial effort to support academic achievement in Illinois, including:
    - 48 percent offering homework assistance
    - 77% offering instructional support
    - 51% offering reading and writing support
    - 77% offering project based enrichment

#### Exploring Afterschool: Career Readiness

- Only 31 percent of students in Illinois graduate high school college and career ready
- Many schools are not able to provide opportunities during the school day for all students to learn about college and career options or to develop vital 21st century workforce skills
- Afterschool programs teach workforce skills and expose youth to new careers



### Exploring Afterschool: Family Engagement

The map shows that 40 percent of programs offer parent and family engagement opportunities.

PROGRAMS

AND FAMILY

OFFER PARENT

ENGAGEMENT



ACTNDW!

#### The Unmet Need for Afterschool and Return on Investment

- Need outpaces supply. For every 1 child in afterschool 2 are waiting to get in.
- Less than one percent of the state's investments in children and youth (\$6.2 billion) are dedicated to keeping youth safe, connected, and engaged in their communities through service, recreational, or leadership opportunities.
- Afterschool saves up to \$9 for every \$1 invested.





## Future Uses for the Map

#### Policymakers

- Explain what afterschool is
- Connect them to programs in their region
- Show them gaps around the state
- Overlay with other social determinants



#### What Can Stakeholders Do

<ul> <li>Support districts in afterschool</li> <li>Promote afterschool as a way to improve schools</li> <li>Helps CBOs and school collaborate</li> <li>Share data and collaborate</li> <li>Share data and collaborate</li> <li>Advocate</li> <li>Provide expertise</li> <li>Support funding and partnerships</li> <li>Highlight the effectiveness of afterschool</li> </ul>	State Agencies	Educators	Business Leaders	Policymakers
	<ul> <li>districts in afterschool</li> <li>Promote afterschool as a way to improve schools</li> <li>Helps CBOs and school</li> </ul>	and collaborate • Use afterschool	<ul> <li>Provide expertise</li> </ul>	<ul> <li>funding and partnerships</li> <li>Highlight the effectiveness of</li> </ul>



#### Breakout

 With a partner look for programs in your area look at programs in your area
 Answer the question on the handout

Be ready to share out!

## Questions

Contact Susan Stanton at <a href="mailto:stantons@actnowillinois.org">stanton at <a href="mailto:stantons@actnowillinois.org">stantons@actnowillinois.org</a>.

Find the report at www.actnowillinois.org